Rotary actuator fail-safe for adjusting dampers in technical building installations

- Air damper size up to approx. 0.5 m²
- Torque motor 2.5 Nm
- Nominal voltage AC/DC 24 V
- Control Open/close
- with integrated auxiliary switch



Technical data

lectrical	-4-4-

Nominal voltage	AC/DC 24 V
Nominal voltage frequency	50/60 Hz
Nominal voltage range	AC 19.228.8 V / DC 21.628.8 V
Power consumption in operation	2.5 W
Power consumption in rest position	1.5 W
Power consumption for wire sizing	5 VA
Auxiliary switch	1 x SPDT, 0100%
Switching capacity auxiliary switch	1 mA3 A (0.5 A inductive), DC 5 VAC 250 V
Connection supply / control	Cable 1 m, 2 x 0.75 mm ²
Connection auxiliary switch	Cable 1 m, 3 x 0.75 mm ²
Parallel operation	Yes (note the performance data)

Functional data

Torque motor	2.5 Nm
Torque fail-safe	2.5 Nm
Direction of motion motor	selectable by mounting L/R
Direction of motion fail-safe	selectable by mounting L/R
Manual override	No
Angle of rotation	Max. 95°
Angle of rotation note	adjustable starting at 37% in 2.5% steps (with mechanical end stop)
Running time motor	75 s / 90°
Running time fail-safe	<25 s / 90°
Sound power level, motor	50 dB(A)
Mechanical interface	Universal shaft clamp 612.7 mm
Position indication	Mechanical
Service life	Min. 60'000 fail-safe positions
Protection class IEC/EN	III, Safety Extra-Low Voltage (SELV)
Destruction of second time and telephone	TT and a Comment to and action

Safety data

Protection class IFC/FN	III, Safety Extra-Low Voltage (SELV)	
Protection class auxiliary switch IEC/EN	II, reinforced insulation	
Degree of protection IEC/EN	IP42	
EMC	CE according to 2014/30/EU	
EIVIC	CE according to 2014/30/E0	
Low voltage directive	CE according to 2014/35/EU	
Certification IEC/EN	IEC/EN 60730-1 and IEC/EN 60730-2-14	
Type of action	Type 1.AA.B	
Rated impulse voltage supply / control	0.8 kV	
Rated impulse voltage auxiliary switch	2.5 kV	
Pollution degree	3	
Ambient humidity	Max. 95% RH, non-condensing	
Ambient temperature	-3050°C [-22122°F]	
Storage temperature	-4080°C [-40176°F]	
Servicing	maintenance-free	

Technical data sheet TF24-S

Weight Weight 0.71 kg

Safety notes



- This device has been designed for use in stationary heating, ventilation and air-conditioning systems and must not be used outside the specified field of application, especially in aircraft or in any other airborne means of transport.
- Outdoor application: only possible in case that no (sea) water, snow, ice, insolation or aggressive gases interfere directly with the device and that it is ensured that the ambient conditions remain within the thresholds according to the data sheet at any time.
- Only authorised specialists may carry out installation. All applicable legal or institutional installation regulations must be complied during installation.
- The device may only be opened at the manufacturer's site. It does not contain any parts that can be replaced or repaired by the user.
- · Cables must not be removed from the device.
- The device contains electrical and electronic components and must not be disposed of as household refuse. All locally valid regulations and requirements must be observed.

Product features

Mode of operation

The actuator moves the damper to the operating position at the same time as tensioning the return spring. The damper is turned back to the safety position by spring energy when the supply voltage is interrupted.

Simple direct mounting

Simple direct mounting on the damper shaft with a universal shaft clamp, supplied with an antirotation device to prevent the actuator from rotating.

Adjustable angle of rotation

Adjustable angle of rotation with mechanical end stops.

High functional reliability

The actuator is overload protected, requires no limit switches and automatically stops when the

end stop is reached.

Flexible signalling

With adjustable auxiliary switch (0...100%)

Accessories

Mechan	ıcal	accessories

Description	Туре
Actuator arm	AH-TF
Shaft extension 170 mm Ø10 mm for damper shaft Ø 616 mm	AV6-20
Ball joint suitable for damper crank arm KH8 / KH10, Multipack 10 pcs.	KG10A
Ball joint suitable for damper crank arm KH8, Multipack 10 pcs.	KG8
Damper crank arm Slot width 8.2 mm, clamping range Ø1018 mm	KH8
Screw fastening kit	SB-TF
Angle of rotation limiter, with end stop	ZDB-TF
Form fit adapter 8x8 mm	ZF8-TF
Mounting kit for linkage operation for flat and side installation	ZG-TF1
Anti-rotation mechanism 180 mm, Multipack 20 pcs.	Z-ARS180

Electrical installation



Supply from isolating transformer.

Parallel connection of other actuators possible. Observe the performance data.

Wire colours:

1 = black

2 = red

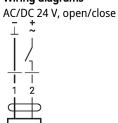
S1 = violet

S2 = red

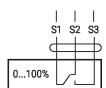
S3 = white



Wiring diagrams

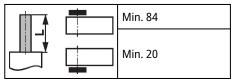


Auxiliary switch



Dimensions

Spindle length



Clamping range

OI	♦ I
612.7	612.7

